Popsters

Social Media Content Analytics Tool

Popsters helps to analyze posts of any page you are interested in and get to know what content is more efficient for the audience





	Ċ		≙	ð	[
424		38			
430	<u></u>	50			
105		📢 13			
105	2.				
63	⊡ I	📢 14			



Over 3 millions pages

and 2 billions posts are analyzed yearly





Popsters helps

- to objectively judge what posts performed better and attracted more attention on any page
 - to make a comparative analysis up to 10 pages at once with Engagement data and common metrics
- through this data, it will help to make your ads and content marketing more efficient
- to track what is difference between Page Engagement by years and how effective content-policy was changing





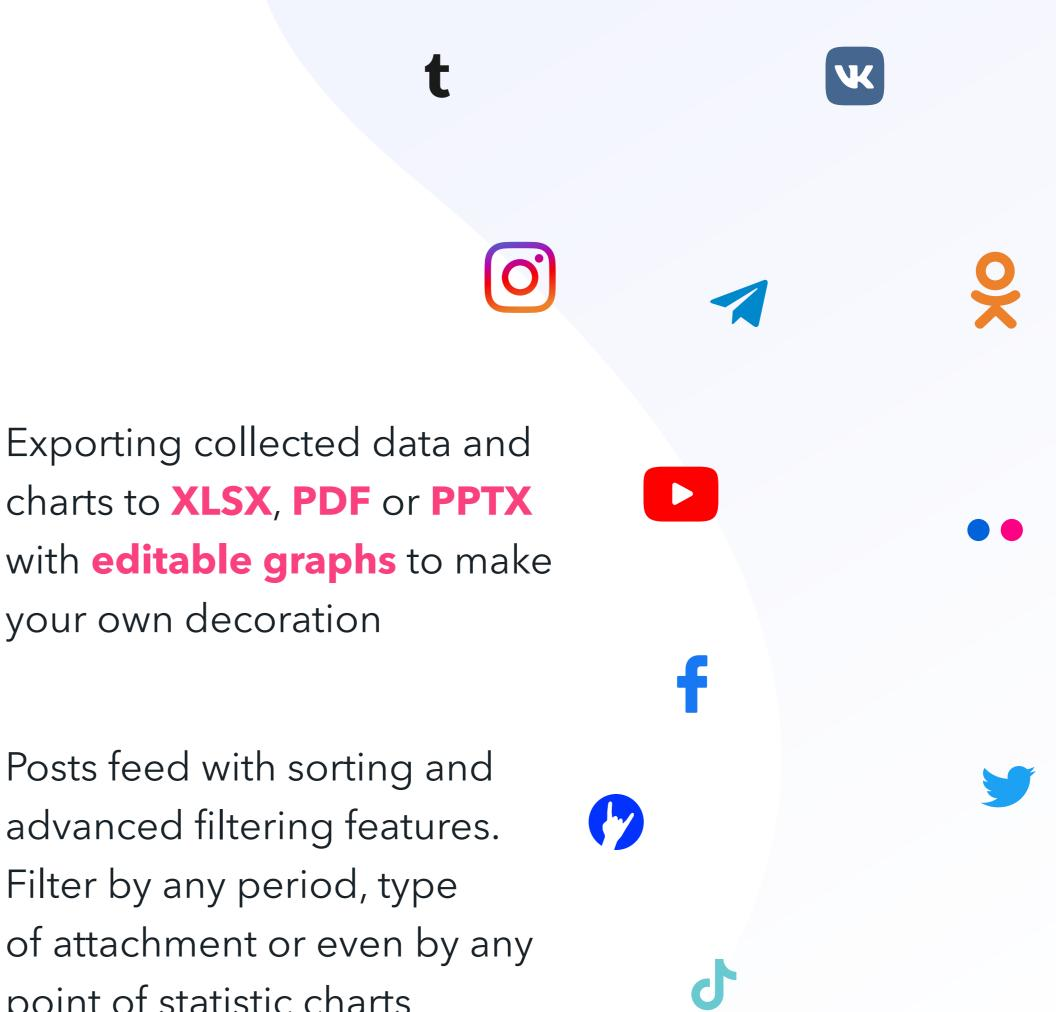
Popsters key features

Ability to analyze any public page of **11** social networks even you are not an administrator

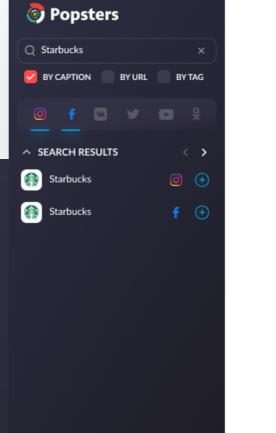
your own decoration

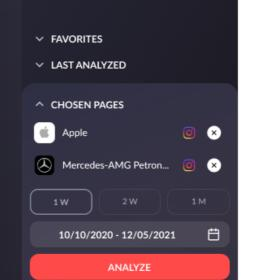
Comparative analysis in a one dashboard up to **10** pages at once from different social networks just for a **1** minute

Filter by any period, type point of statistic charts



Convenient dashboard with step-by-step appearing logic blocks separated by features







Feed

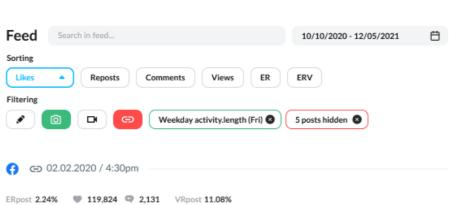
Sorting

Filterin

۲

Likes



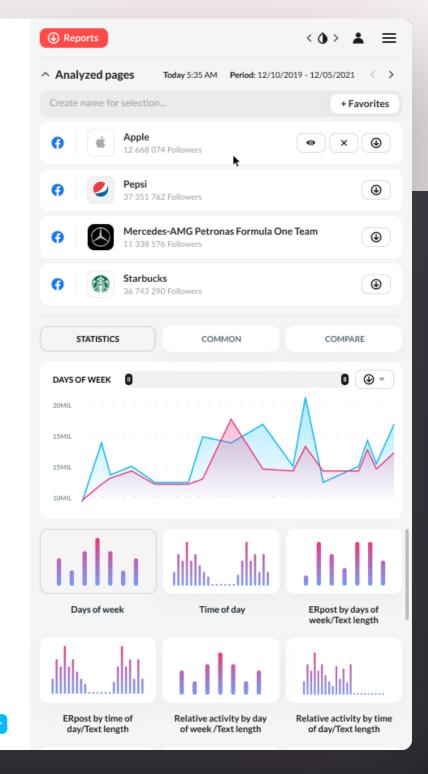




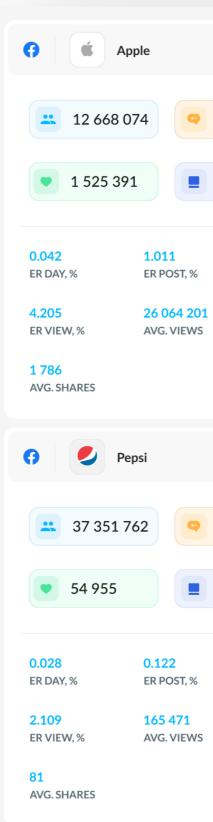
iPhone 12 and 12 Mini: Just Announced! Everything We Know #apple #iphone #iphonese #se

https://www.apple.com/shop/buy-iphone/iphone-12

🕞 12.05.2021 / 6:21pm Mercedes-AMG Petronas Formula One Team... **9** 91 VRpost 8.71%



Comparative table and common data block with all Engagement indicators and average values

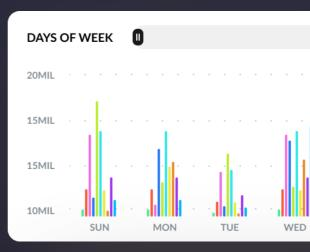


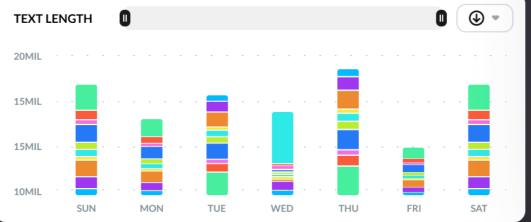
	Period	d: 12/10	0/2019 - 12/05/2021
84 62	29	0	312 775 2
12		ф	21 461
	1.003		0.055
	LR, %		TR, %
	127 115		7 026
	AVG. LIKES		AVG. COMM.
	Period	d: 12/10	0/2019 - 12/05/2021
12 40)9	0	11 583 975
70		ф	5 630
	<mark>0.001</mark> LR, %		43 290 TR, %
	<mark>785</mark> AVG. LIKES		178 AVG. COMM.

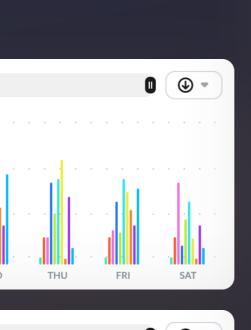
Page	É	0	$ \land $	
Social	0	0	0	6
Followers	12 668 074	37 351 762	11 338 576	36 743 290
Posts	12	70	411	321
Likes •	1,525.3K	54.9K	4,491.2K	7,892.5K
Shares	21.4K	5.6K	118.0K	608.9K
Comments	84.1K	12.4K	113.0K	458.9K
Views	321,775K	11,583K	947,601K	1,665,212K
Dislikes	N/A	N/A	N/A	N/A
ERpost	1.011%	0.122%	0.122%	0.009%
ERday	0.042%	0.028%	0.094%	0.081%
ERview	4.205%	2.109%	6.805%	8.214%
Period	20.05.21	20.05.21	20.05.21	20.05.21
	۲	۲	۲	۲

opsters - Social Media Content Analytics Tool

20+ charts of activity: most active time of day, hashtags and words stats, best types of attachment, etc.











✓ f ✓ ✓ t ✓



Clear to mind pricing: just \$9.99 for unlimited month plan in 1 social network. Pay only media you need



Social Media Content Analytics Tool





Support, ideas and proposals support@popsters.com

Facebook page https://www.facebook.com/popstersanalytics

Instagram page https://www.instagram.com/popstersanalytics

VK page https://vk.com/popsters